




home / study / engineering / electrical engineering / electrical engineering questions and answers / sketch the asymptotes of the bode plot magnit...


## Question: Sketch the asymptotes of the Bode plot magnitude and phase ...

3 bookmarks)



Show transcribed image text

## **Expert Answer**



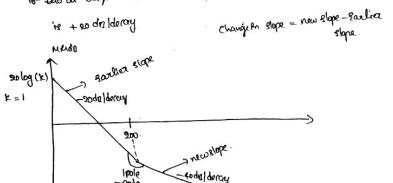
Bade plotFor their polen -> slope -> - sondalderay -> -98 n

For their zerus -> slope -> + sondalderay -> +90°n

ib pole at right take hital slope as + sodalderay but actual value

is -sodalderay

it zero at right take withal slope as - sodalderay but actual value



Post a question

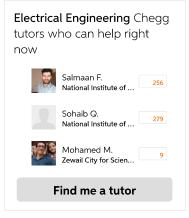
Answers from our experts for your tough homework questions

Enter question

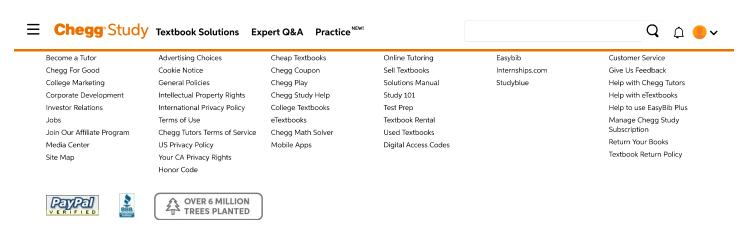
Continue to post

19 questions remaining





1 of 2 8/4/2019, 12:35 PM



© 2003-2019 Chegg Inc. All rights reserved.

2 of 2